
# RhinoCAM 2016

Computer Aided Manufacturing inside Rhino® Powerful | Easy To Learn | Easy To Use | Value Priced



# Includes MILL, TURN, NEST & ART modules

A complete CNC programming system running fully inside Rhino for rapid prototyping, mold & die, tooling, wood working, general machining, hobby & education

# Rhino's modeling + RhinoCAM's machining = Unlimited possibilities!

RhinoCAM's MILL module includes powerful 2.5, 3, 4 and 5 axis machining functionality to program CNC mills. Comes with hundreds of free post-processors and the ability to create new ones.

RhinoCAM's TURN module is a complete 2 axis CNC turning center programming system, including Roughing, Finishing, Grooving and other machining methods and also free post-processors.

RhinoCAM's NEST module, with both Rectangular & True Shape nesting, is used for optimally arranging and fitting arbitrary part geometry shapes onto sheets of stock material.

RhinoCAM's ART module converts of artwork to geometry suitable for machining. Used for modeling artistic shapes using bitmap images, it extends the capabilities of the machining modules.

# RhinoCAM - MILL 2016

RhinoCAM - MILL is one of the 4 modules in the RhinoCAM product suite that is used for programming CNC mills. It is ideal for rapid-prototyping, mold & die, tooling, wood working, general machining, hobby and education. and includes 2.5, 3, 4 and 5 axis machining functionality. It comes with hundreds of free post-processors and a post-processor generator to create your own. Priced right for the cost conscious buyer, RhinoCAM - MILL software delivers outstanding value for your investment.



# Configurations

RhinoCAM - MILL Xpress (XPR)
A program tailored for hobbyists, makers and students. Ideal for getting started with CAM programming. Includes 2 & 3 axis machining methods.

#### RhinoCAM - MILL Standard (STD)

A multi-purpose program suited for production, rapid prototyping, flat panel & general machining, where ease of use and a complete tool set is important. Includes 2 & 3 axis machining methods and advanced simulation.

#### RhinoCAM - MILL Expert (EXP)

Includes all of STD functionality plus a wider range of 2, 3 axis methods as well as 4 axis Indexed and continuous roughing and finishing operations and advanced simulation.

### RhinoCAM - MILL Professional (PRO)

For demanding users with sophisticated requirements such as mold, die & tooling, woodworking industries. Includes all of EXP plus indexed 5 axis machining and advanced 3 axis machining methods.

#### RhinoCAM - MILL Premium (PRE)

For demanding users with highly sophisticated manufacturing requirements such as aerospace, advanced mold making and woodworking. All of PRO functionality plus continuous 5 Axis machining.

2 1/2-Axis Milling	XPR	STD	EXP	PRO	PRE
Pocketing	•	•	•	•	•
Profiling	•	•	•	•	•
Facing	•	•	•	•	•
Engraving	•	•	•	•	•
Bridges/Tabs		•	•	•	•
2-Axis Roughing		•	•	•	•
High Speed Pocketing		•	•	•	•
V-Carving		•	•	•	•
V-Carve Roughing		•	•	•	•
Chamfering		•	•	•	•
Hole Making		•	•	•	0
T-Slot Milling		•	•	•	•
Thread Milling		•	•	•	•
Re-Machining				•	•
3 Axis Milling	XPR	STD	EXP	PRO	PRE
Horizontal Roughing	•	•	•	•	•
Parallel Finishing	•	•	•	•	•
Horizontal Finishing		•	•	•	•
Radial Machining		•	•	•	•
Spiral Machining		•	•	•	•
Clear Flats Machining				•	•
Plunge Roughing				•	•
Horizontal Re-roughing				•	•
Plunge Re-roughing				•	•
Projection Pocketing				•	•
3D Offset Profiling				•	0
3D Offset Pocketing				•	•
Pencil Tracing				•	•
Valley Re-Machining				•	•
Plateau Machining				•	0
Steep Area Parallel Machining				•	•
Horizontal Hill Machining				•	0
Curve Machining				•	•
Between 2 Curves Machining				•	•
Reverse Post Machining				•	•

4 Axis Milling	XPR	STD	EXP	PRO	PRE
4 Axis Indexed Machining			•	•	•
4 Axis Auto Multiple Indexing			•	•	•
4 Axis Continuous Facing			•	•	•
4 Axis Continuous Pocketing			•	•	•
4 Axis Continuous Profiling			0	•	•
4 Axis Continuous Engraving			•	•	•
4 Axis Parallel Roughing			•	•	•
4 Axis Parallel Finishing			•	•	•
4 Axis Radial Finishing			•	•	•
4 Axis Projection Pocketing			•	•	•
5 Axis Milling	XPR	STD	EXP	PRO	PRE
5 Axis Indexed Machining				•	•
5 Axis Curve Projection Machining					•
5 Axis Flow Curve Machining					•
5 Axis Between 2 Curves Machining					•
5 Axis Drive Curve Machining					•
5 Axis Surface Normal Machining					•
5 Axis Swarf Machining					•
Hole Making	XPR	STD	EXP	PRO	PRE
Automatic Hole Selection	•	•	•	•	•
Drilling	•	•	•	•	•
Tapping		•	•	•	•
Boring		•	•	•	•
Reverse Boring		•	•	•	•
User Defined Cycles		•	•	•	•
4 Axis Drilling			•	•	•
4 Axis Tapping			•	•	•
4 Axis Boring				•	•
4 Axis Boring 4 Axis Reverse Boring			•	•	•
<u> </u>	XPR	STD	•	_	•
4 Axis Reverse Boring	XPR	STD	•	•	•
4 Axis Reverse Boring  Simulation		STD  •	EXP	•	PRE
4 Axis Reverse Boring  Simulation  Toolpath Animation	•	•	EXP	PRO	PRE
4 Axis Reverse Boring  Simulation  Toolpath Animation Cut Material Simulation	•	•	EXP	PRO  •	PRE
4 Axis Reverse Boring  Simulation  Toolpath Animation Cut Material Simulation Advanced Cut Material Simulation	•	•	EXP	PRO	PRE
4 Axis Reverse Boring  Simulation  Toolpath Animation Cut Material Simulation Advanced Cut Material Simulation Machine Tool Simulation	• × XPR	•	<ul><li>EXP</li><li>•</li><li>•</li><li>•</li></ul>	<ul><li><i>PRO</i></li><li></li><li></li><li></li><li></li><li></li><!--</td--><td>PRE</td></ul>	PRE
4 Axis Reverse Boring  Simulation  Toolpath Animation Cut Material Simulation Advanced Cut Material Simulation Machine Tool Simulation  Tools	• × XPR	<ul><li>STD</li></ul>	<ul><li>EXP</li><li>•</li><li>•</li><li>EXP</li></ul>	PRO PRO	PRE
4 Axis Reverse Boring  Simulation  Toolpath Animation Cut Material Simulation Advanced Cut Material Simulation Machine Tool Simulation  Tools  Standard (Ball, Flat, C Rad., Vee, Drill)	• × XPR	<ul><li>STD</li></ul>	<ul><li>EXP</li><li>EXP</li></ul>	PRO  PRO  PRO	PRE
4 Axis Reverse Boring  Simulation  Toolpath Animation Cut Material Simulation Advanced Cut Material Simulation Machine Tool Simulation  Tools  Standard (Ball, Flat, C Rad., Vee, Drill) Advanced (Taper, Tap, Bore, Rev. Bore)	• × XPR	STD	<ul> <li>EXP</li> <li>EXP</li> <li>O</li> <li>O</li> </ul>	PRO  PRO  PRO	<ul> <li>PRE</li> <li>O</li> <li>PRE</li> <li>O</li> <li>O</li> <li>O</li> <li>O</li> </ul>

Toolpath Editing	XPR	STD	EXP	PRO	PRE
Toolpath Graphical Viewing	•	•	•	•	•
Toolpath Graphical Editing				•	•
Toolpath Instancing				•	•
Toolpath Arc Fitting				•	•
Post Processor Generator	XPR	STD	EXP	PRO	PRE
Customizable Post Generator	•	•	•	•	•
Simulate Cycles	•	•	•	•	•
Arc Output	•	•	•	•	•
Helix Output		•	•	•	•
Spiral Output		•	•	•	•
5 Axis Output				•	•
Miscellaneous	XPR	STD	EXP	PRO	PRE
32 & 64 Bit	•	•	•	•	•
HTML Shop Documentation	•	•	•	•	•
Avoid Regions		•	•	•	•
Knowledge Base		•	•	•	•
Default Knowledge Base		•	•	•	•
Machine Control Operations		•	•	•	•
Predefined Regions		•	•	•	•
Explode Cabinet Model		•	•	•	•
Rotate Table Setups			•	•	•
Multiple Setups				•	•
Fixture Offset Programming				•	•
Check Surface Boundary Creation				•	•
Tool Silhouette Boundary Creation				•	•
Tool Double Contact Boundary Creation				•	•
Tool Holder Collision Boundary Creation				•	•



# RhinoCAM - TURN 2016

RhinoCAM - TURN is a powerful 2 axis turning center/lathe programming system, that is included as a separately licensed module inside RhinoCAM. This module includes Turn Roughing, Finishing, Groove Roughing, Finishing, Threading, Parting, Hole Machining methods & free post processors.

is	TURN

2 Axis Turning	VisualTURN
Roughing	•
Finishing	•
Groove Roughing	•
Groove Finishing	•
Threading	•
Follow Curve	•
Parting Off	•
Upgraded 3D Model Slicing	•
Global Part Object	•
Materials for Stock Models	•
Knowledge Base Loading and Saving	•
Tool Path Viewer	•
MopSets	•
Machine Control Operations	•
Fixture Offset Operations	•
Drag and drop operations from Knowledge Base	•
Diameter Programming	•

VisualTURN
•
•
•
•

Toolpath Simulation	VisualTURN
Toolpath Animation	•
Cut Material Simulation	•
Part to Stock Comparison	•

Post-Processor Generator	VisualTURN
User customizable post-processor generator	•



# RhinoCAM - NEST 2016

RhinoCAM - NEST, another module of RhinoCAM, is a cost effective solution for optimally arranging and fitting geometric shapes onto sheets of stock or sheet material. It provides two primary nesting capabilities: *Rectangular Nesting* and *True Shape Nesting*. For both solutions, individual 2D CAD shapes can be arranged on sheets according to user-defined quantities, spacing, and with orientation control, including material grain restrictions.



*Rectangular Nesting* is very fast and useful in cases where the shapes are rectangular, such as when nesting panels for the assembly furniture industry.

VisualNEST


*True Shape Nesting* considers the true shape of the parts to be nested and can place smaller parts within cutouts of larger parts and can also accept true shape remnants as material sheets. RhinoCAM - NEST saves the resultant nested geometry for follow-up applications' use such as machining or fabrication.

Nesting Methods	VisualNEST	
Rectangular/Block Nesting	•	
True Shape Nesting	•	
Global Parameters	VisualNEST	
Global Parameters  Distance limits between part and sheet	VisualNEST	
	VisualNEST  •	

User Interface Enhancements

Wizard Interface
Preview before output

Sheet Parameters	VisualNEST
Sheet start corner	•
Nesting direction	•
Grain direction	•
Unlimited number of sheets	•
Sheet layering by color	•
Part Parameters	VisualNEST
Distance limits between part and part	•
Rotation limits	•
Mirroring	•
Island recognition	•
Part-in-Part	•
Miscellaneous	
Tagging of parts	•
Nesting for cabinet making	•
Nesting for sign making	•



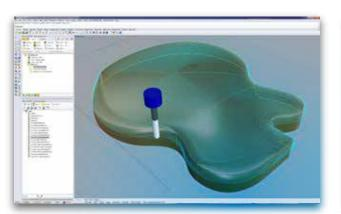
# RhinoCAM - ART 2016

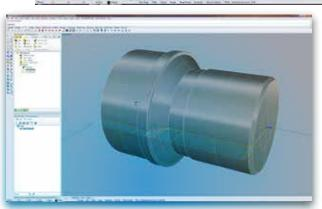
RhinoCAM - ART is a module within the RhinoCAM product suite used to convert artwork into geometry suitable for machining. It uses special modeling techniques for modeling artistic shapes using raster bitmap images. Used in conjunction with Rhino's modeling tools, it offers a complementary set of modeling techniques for jewelry design, sign making and model making.

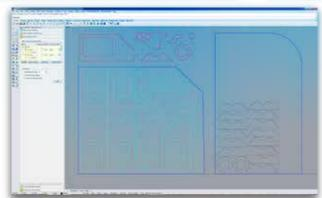


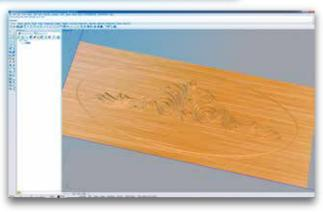
RhinoCAM - ART
•
•
•
•
•
•
•
•
•
•











# System Requirements

- Runs on both 32 bit and 64 bit versions of Rhino 5.0
- CPU: Pentium class or higher processor
- RAM: Minimum: 1GB, Recommended: 4GB or higher
- Disk: 700 MB of free disc space
- OS: Microsoft Windows 7, 8, 8.1, 10
- Graphics: Requires OpenGL, Recommended OpenGL 2

# Other

- · Free Technical Support
- Training
- Support Forum
- Maintenance Services
- · Value Pricing